### Access ECMS through New SSL-VPN client

### Kindly go through this Comprehensive document for SSL-VPN client installation

Please go through the below mentioned screenshots for installation of SSL-VPN client on Google Crome.

### **About ECMS Applications**

ECMS is the web based application hosted at DGH for filing online application for issuance of Essentiality certificate. Please read carefully below the system requirements to run the ECMS application.



Тор

### **System Requirement**

To access the ECMS application your computer needs to be a client of DGH network. To achieve this, you need to establish a connection with DGH's network through a SSL (Secure Socket Layer) based VPN client. The SSL client used in this application is called AccelPro client.

To properly install AccelPro you need a browser with latest Java Runtime Environment. The recommended environment is Windows with IE/Google Crome/Firefox.

### Web Based ECMS Access

Initial screenshots while accessing AccelPro client on Google Crome.

Please ignore certificate error.

Top

• Initially the following screen will appear.



# Your connection is not private

Attackers might be trying to steal your information from **58.68.49.86** (for example, passwords, messages, or credit cards).

Advanced

Back to safety

NET::ERR\_CERT\_AUTHORITY\_INVALID

Click on Advanced



### Your connection is not private

Attackers might be trying to steal your information from **58.68.49.86** (for example, passwords, messages, or credit cards).

Hide advanced

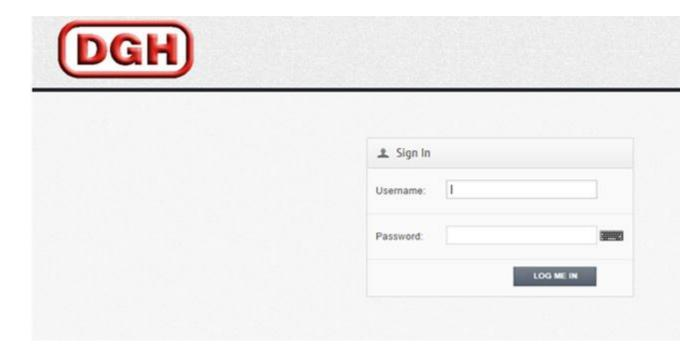
Back to safety

This server could not prove that it is **58.68.49.86**; its security certificate is not trusted by your computer's operating system. This may be caused by a misconfiguration or an attacker intercepting your connection.

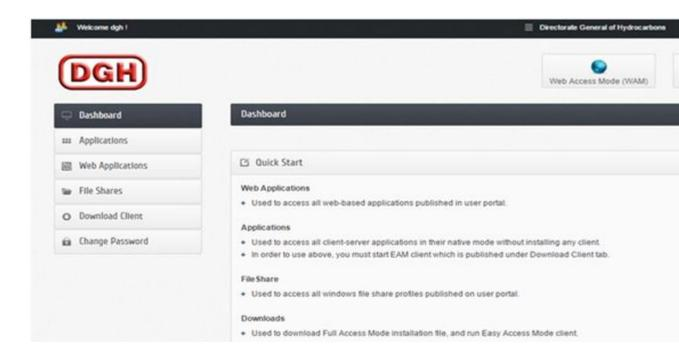
Proceed to 58.68.49.86 (unsafe)

NET::ERR\_CERT\_AUTHORITY\_INVALID

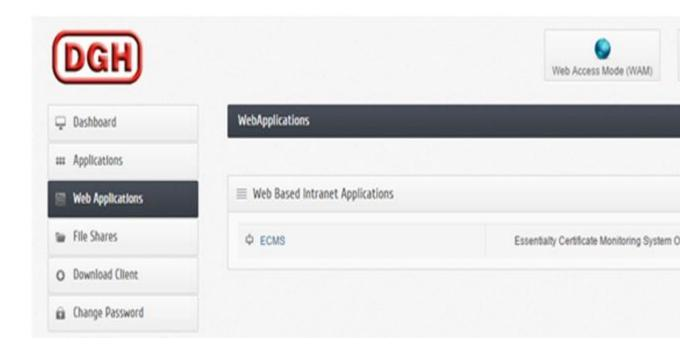
• Click on Proceed to 58.68.49.86(unsafe)



• On the above screen provide VPN portal access username & password as provided by DGH.



- Upon successful logon the above screen will appear.
- Now click on Web Applications



• Now click on ECMS Application

## **Java Installation:**

- Click here to download and install Java
- To access AccelPro client Click here for comprehensive document

## **AccelPro Technologies India Pvt. Ltd. Technical Support:**

Contact No.:	+91-120-4155514
Email Support:	support@accelpro.net

## **DGH Technical Support:**

SSL VPN Issues:	01202472157/01202472412/01202472415
ECMS Department:	ECMS Department: 01202472438
Email Support:	remotesupport@dghindia.org

Тор